



Professionelle 3D-Hardware

Next-Generation Powerwall with High-Resolution 3D

Transportable, plug-and-play 3D VR flat screen, 5.30 x 2.25 m display size, 6 megapixels display resolution at only 1.5 mm pixel size, 6 x 2,500 ANSI lumens brightness and only 62cm thick





Hold impressive VR demonstrations – any time and anywhere.

For the first time, our engineers have succeeded in developing a high-end powerwall with a viewable image size of 5.30 x 2.25 m, yet with a panel thickness of only around 62 cm. This means you can have large-screen, high-resolution 3D demonstrations in virtually any room you want to.

The image quality remains impressively clear, even from close range.

Whether with front or rear projection, the first-class stereoscopic image quality makes each 3D demonstration an experience worth looking at. At present, we are already realizing up to 6 megapixels and a brightness of up to 6 x 2,500 ANSI lumens.

Stereoscopic image data is displayed with the same full resolution throughout. The stereo effect is achieved by page flipping and shutter viewers.

Pixel size only 1.5 mm.

Even more impressive is the small pixel size of only 1.5 mm. This helps you to perceive the image as highly focused, even if you are standing directly in front of the wall, making even long stretches of work far less tiring for the eyes. All in all, with our new LightEngines, we offer a picture quality that has hitherto been unattained, except by top-level systems costing more than €150,000 - but at around one third of the price.

Up to three input sources can be connected simultaneously

The unit of the mini VR Wall offers up to six video input ports for VGA, HDMI, Display Port and DVI dual-link signals. This means that all users can view their familiar software applications on the screen of the mini VR Wall as usual just visually more impressively.


Unlike conventional powerwalls and VR caves, the mini VR Wall does not require any building alterations to be done when it is set up. Simply put it where you need it - any office room with the standard ceiling height of 2.7m or more will do.

The mini VR Wall has a modular construction, to make it easy to transport and quick to assemble. This makes it ideal for mobile stereoscopic presentations, whether at trade fairs or other events, or even to take directly to your customers for on-the-spot demonstrations on their premises.

The Schneider Digital



is as easy to use as any other Unlike conventional powerwalls, or software modifications for warping, blending or color correction are necessary.





Important facts at a glance

Highly compact design – with only 62 cm panel thickness, it can be integrated into virtually any office without requiring any building alterations



- Impressive image quality: Resolution of 2,560 x 1,600 3,840 x 1,600 pixels (minus the blending zones), a luminous intensity of up to 6 x 2,500 ANSI lumens, and homogeneous light distribution.
- No shading by the actor, despite brilliant front projection.
- Easy to use, thanks to plug-and-play capability simply plugged in like a standard external monitor (notebook adequate)
- Uncomplicated and versatile use, for anything from simple PowerPoint to complex VR applications No data conversions and no cluster software required.
- Media controller the optional wireless touch tablet gives you full control over all the inputs and functions (split-screen, picture-in-picture...)

- Full display of stereoscopic content with no compromises. Supports all common stereo formats, full resolution maintained
- Live VR interaction with optional tracking system Low input lag (sub 1 frame) means suitability even for flight simulation inputs
- Smallest possible pixel size of only 1.5 mm allows interactive use right up to the mini VR Wall.
- Available in three formats: 16:9, 16:10 and CinemaScope 23.5:10 Custom sizes available on request (extra charge)
- Sensational value for money:
 from €59,000 plus tax, operating costs
 just €1.06/hour, including bulb wear
 and electricity for 16:9 / 16:10 VR Wall,
 or €1.60/hour for CinemaScope,
 no expensive cluster software required
 low maintenance and repair costs
- Future-proof LightEngines can be upgraded to higher resolution/luminous power at any time
- Fully flexible and mobile compared with conventional installations. Assembly and conversion times of only approx. 6 hours.





Digital prototyping finally available for small-to-medium businesses

One key application of the mini VR Wall is digital prototyping. The digital model is continuously finetuned with the product concept and, in addition to the design, contains all the relevant mechanical, electrical or mechatronic data. Compared with physical prototypes, digital models reduce costs and shorten development schedules. The result is a faster time-to-market for the product.

For small-to-medium businesses, the low investment and follow-up costs of the mini VR Wall finally offer a chance to take that decisive step forward into the digital future. Among other reasons, the costs can be kept low because the mini VR Wall does without an additional, special software for displaying immersive 3D CAD product models.




Photo: V S G - Visualization Sciences Group

Local, cost-saving VR applications in each department

Large firms that have hitherto needed to operate an expensive VR center to cover their requirements profit from the compact construction of the mini VR Wall. With the easier opportunities for integration in every department, designers and engineers can visualize their VR data at any time. It is even possible for two teams to use a mini VR Wall at the same time, as the screen can be split variably. In this way, digital development processes can be synchronized faster and easier.

Geo-Photogrammetry – Keep a clear view over even the largest amounts of image data

The mini VR Wall is also suitable for all areas of application in which large quantities of image data simultaneously need to be visualized in large format and intricate detail. For example, for displaying geodata. High-quality visualization gives a better overview over complex information. "Abstract" data is suddenly given a profile, and problems and solutions alike suddenly become intuitively accessible. In geoinformatics, for example, stereoscopic visualizations of complex urban maps are used to model the buildings, roads and infrastructure of the location. Our mini VR Wall provides a platform for 3D visualizations of full-blown "digital cities", in which statistical data can be linked to graphical models.



Medicine, Pharmacology

In medical technology, the mini VR Wall applications focus on 3D analysis and simulation for molecular research, tomography (including mammography) visualizations and digital preparation for surgery. The availability of three-dimensional image models "on-site" significantly enhances the visual perception of the problem in hand, and is a great help to doctors and researchers alike. University research establishments and other academic faculties also profit from the budget-friendly prices and the minimized space requirements. Often enough, VR processing would otherwise not be possible.

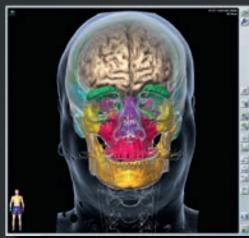


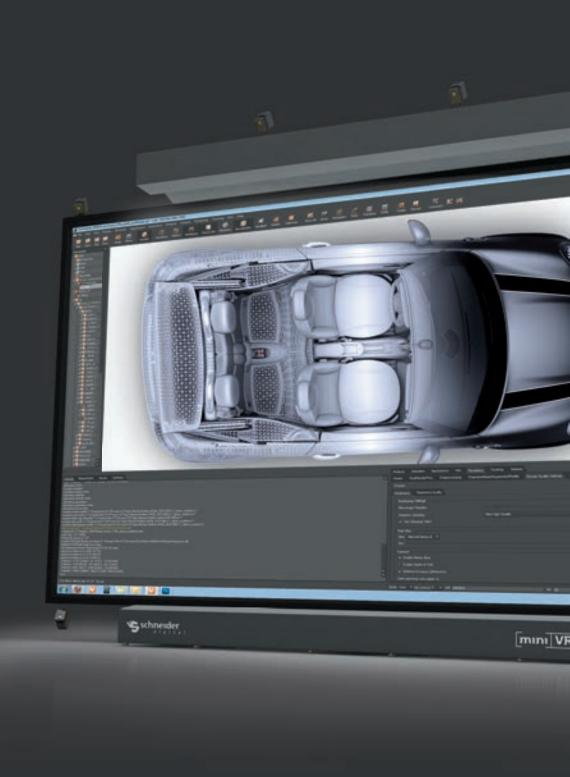
Photo: Brainlal





Virtual Reality is the innovative interdisciplinary technolog

Digital image models of products, production lines and shop floors can be used as the bas In many areas, three-dimensional image modeling or visualization has become the point



gy when it comes to more efficiency at all process levels.

is for business decisions in industry. on which professional communication hinges.



mını VR-Wall)

Sales and marketing

These days, 3D product models are now the current state-of-the art even in medium-size businesses. In sales and marketing, as in advertizing, there is still some catching-up to be done in this respect. Schneider Digital offers you possibilities for an efficient preparation of demonstrations, presentations and animations. The perfect medium for this, the mini VR Wall, is scalable, right up to 3D cinema size with full-format projection.

Planning

Today, not only the product, but even the manufacturing process and assembly tasks can be modeled as digital 3D images. In the near future, virtual operational start-up will also be possible. Yet much too few businesses know which methods and tools are best suited for which purpose. Schneider Digital helps you with these decisions.

VR (Virtual Reality) and

AR (Augmented Reality)

With little cost and effort these days, whether with or without 3D viewers, 3D models can be visualized so realistically that the viewer is literally immersed in a virtual world.

Installation space testing, ergonomics, design and function analysis can all be represented in a form that directly helps the technical developers in their decisions, and these are



Brilliant VR visualization in the forefront

3DInsight pixel processor – six images become one.

The visualization technology of the mini VR Wall is based on a development by our technology partner, 3D-Insight GmbH. Schneider Digital and 3D Insight are closely connected with a long-standing and comprehensive history of cooperation.

Technically, the image shown by the mini VR Wall is composed of slightly overlapping, individual segments, projected onto the screen by four or six LightEngines. But, thanks to the 3D Insight pixel processing technology integrated in the mini VR Wall, all this remains hidden from the viewer.



Pixel-precision calibration in just five minutes

After each reassembly, and from time to time in the course of normal operation, the LightEngines will need to be recalibrated. While this process previously had to be done laboriously and manually by a VR specialist, the mini VR Wall can be recalibrated in under five minutes by any user. The necessary calibration data is obtained at pixel level with the aid of an automated photographic process. The result of the recalibration is a homogeneous, distortion-free, and intricately detailed picture.

Thanks to its plug-and-play capability, it is as easy to use as if it were just another (large) monitor.

Furthermore, the pixel processing technology makes the mini VR Wall as easy to use as a high-resolution monitor. Simply plug into your PC, power up, and get working. With the mini VR Wall, users work with their existing application software as usual, without needing to make any concessions.

No data conversion necessary

The mini VR Wall supports all common stereo formats, such as Quad Buffer and Side-by-Side. In addition, the product does not require the usual conversion of external data, for example CAD models, for powerwall presentations. Cluster solutions are, of course, supported if a performance enhancement is desired, but, strictly speaking, not necessary.

It is precisely this simplicity of use that makes our mini VR Wall so accessible and will increase the readiness of your employees to work with it more frequently.



A media controller is included, and an optional wireless touch pad is available as a remote control.

The media controller functions of the 3D insight pixel processor are further enhanced by the interaction with the touch pad. Typical features of the mini VR Wall, such as split-screen or picture-in-picture, allow input signals to be processed as users wish, making it suitable for use in many different scenarios, e.g. in conference rooms.



Content image: Lumiscaphe

Split-screen as an efficiency feature: Two teams can use the same mini VR Wall simultaneously.

The screen can be split variably to allow two separate project teams to work on different stereoscopic data at the same time. The 3D data input comes from two different PCs, in this case.



Fascinating technology in the background

Picture-in-picture function for the best possible overview

Many people today have a PIP function on their home TV set. This works similarly, and is a great help when working with 3D data: during demonstrations and presentations, and while working with stereoscopic data, you can display an extraneous 2D signal, supplied by another PC, anywhere you like on the screen (for example, an Excel spreadsheet). The 2D data can be clearly read by all viewers, whether with or without a shutter viewer.

You can even use the picture-in-picture function in split-screen mode, once for either team.



Content image Pi-VR

As if it were real - perfect simulations in the mini VR Cave

The low input lag (sub 1 frame) makes the mini VR Wall suitable for flight simulations, without restrictions. If desired, you can combine three walls in a U-shape to form a VR Cave – all on a base area of only 4.4 x 4.1 m.

Maintenance-friendly and future-proof

We are setting new standards in product maintenance, too. The LightEngines used by the mini VR Wall are optimized to provide the highest resolution and luminous power at the lowest possible cost. And to make sure that this remains so, as soon as a higher resolution or power becomes available, you can upgrade your system easily and cheaply.

Minimal investment and operation costs

Thanks to the many technical innovations we have built into the mini VR Wall together with our partner 3D Insight, we are able to offer you our powerwall at a previously unheard-of price – both in terms of investment and in terms of operation and maintenance. In its "smallest" variant, the mini VR Wall costs a mere €59,000 plus tax (VAT), and comes with a media controller, shutter viewers and DVI cables.

The operating costs lie at between €1.06/hour for the smallest size, and €1.60/hour for the largest size, including bulb wear and electricity.

Live VR interaction with IR tracking

On request, we can equip the mini VR Wall with 4, 6, 8 or more IR tracking cameras, depending on the tracking area to be covered. This provides a live interaction interface, fast-reacting and with fluid frame sequences.



Content image: Lumiscaphe



Realistic evaluation of ergonomics and manageability on ships

Fraunhofer IGD uses or enhances existing virtual technologies for the ergonomics simulation, combining them to customized solutions for the maritime industry.

This enables shipbuilders to evaluate the designs for new ships, avoid errors at an early stage and in particular design special ships more quickly. This mainly saves costs.

Ergonomics analyses in shipbuilding

For demanding special ships, engineers need to redevelop almost everything from the vessel's bridge to the engine room. These ships consist of many partial systems in frequently very tight spaces which must be easy to access and operate.

During the design process, hardly any ergonomics analyses are carried out. The questions whether operator workplaces or accommodations are designed ergonomically and how manageable systems are on ships continue to remain unanswered for customers.

Currently, such analyses are mostly carried out with models or static mannequins on CAD. During testing, there are frequently time and cost intensive modifications.



Application scenario

On a computer monitor or a power wall, the engineer or designer can see the 3D model of the ship. Its position and movements are recorded in real time via a camera system and transferred to a virtual person, an avatar on the ship. Whenever he moves, it seems as if he was moving through this virtual ship. A simulation model continuously calculates whatever is in the person's field of vision, which objects are within his arm's reach in his current position and which physical strains he is exposed to.

Technical implementation

The project integrates the model of a human being, a socalled avatar, in a virtual reality (VR) environment. The user is thus able to realistically evaluate the ergonomics and manageability of ships.

For this purpose, we have made an ergonomic avatar accessible in a VR environment and examined corresponding tracking tools. The tracking tools observe the user and his movements. The software transfers the positions of the real person gained in this way to any avatar in real time.

A suitable ergonomics tool serves to carry out tests at an early design stage and avoid unnecessary costs for modifications in the testing phase.



Ergonomics tools

In developing the ergonomics tools, the following points are considered in particular:

- Simple illustration of the stress analyses
- Anthropometric database
- · Recording of results and movement ranges



Ergonomics considerations

For ergonomics considerations, the system will allow for the following analyses in the future:

- Collision analyses: color highlighting of colliding elements
- Stress analyses: consideration of maximum forces, avoidance of harmful posture and overstressing
- Reachability analyses
- · Vision analyses

Technical tools

For the technical implementation, the project relies on the following hard- and software:

- VR environment: mixed reality platform InstantReality by Fraunhofer IGD
- Avatar: simulation package RAMSIS by Human
- Tracking: body tracker by A.R.T. or Microsoft Kinect
- Stereoscopic illustration: mini VR wall by Schneider Digital or other compatible systems

mini VR-Wall Incredible performance and image quality

FORMAT	16:9	16:10	Cinemascopic	Cinemascopic (small)
Resolution (native) Effective resolution	2.560 x 1.600 pixels Native resolution less		3.840 x 1.600 pixels oft-edge blending	3.840 x 1600 pixels
Viewable image size	3,53 m x 1,98 m	3,53 m x 2,20 m	5,30 m x 2,25 m	4,30 m x 1,80 m
Front pro dimensions (WxHxD)	3,69 x 2,67 x 0,62	3,69 x 2,90 x 0,62	5,46 x 2,98 x 0,64	4,46 x 2,43 x 0,56
Rear pro dimensions (WxHxD)	3,69 x 2,67 x 0,54	3,69 x 2,90 x 0,54	5,46 x 2,98 x 0,55	4,46 x 2,43 x 0,47
Distance of projection area from room wall	9 cm	9 cm	9 cm	9 cm
Pixel size	1,5 mm	1,5 mm	1,5 mm	1,3 mm
Color depth	8 bit/RGB	8 bit/RGB	8 bit/RGB	8 bit/RGB
Stereo technology	Shutter	Shutter	Shutter	Shutter
Projection	Front projector and rear projector			
Projection material	Front projector: oscillation-damped flexible thin-film screen Rear projection: rear-projection screen			
Brightness (overall)	4 x 2.500 Ansi-Lumen 4 x 2.500 Ansi-Lumen 6 x 2.500 Ansi-Lumen			
Angle of view	85°	85°	85°	85°
Luminance factor	аррг. 1,0	аррг. 1,0	аррг. 1,0	appr. 1,0
Light source	Single Chip DLP Engine customized by 3DInsight			
	DLP 1.280 x 800 @ 120 Hz			
Number of LightEngines	4	4	6	6
Lamp type/life	UHP, 2.500 hrs.	UHP, 2.500 hrs.	UHP, 2.500 hrs.	UHP, 2.500 hrs.
Calibration	automatic	automatic	automatic	automatic
	camera-based	camera-based	camera-based	camera-based
Optional: Additional	8 x DVI single link or	8 x DVI single link or	6 x DVI single link or	6 x DVI single link or
Video inputs for the	8 x HDMI 1.3 or	8 x HDMI 1.3 or	6 x HDMI 1.3 or	6 x HDMI 1.3 or
Media controller	8 x Display port single link or 8 x VGA	8 x Display port single link or 8 x VGA	6 x Display port single link or 6 x VGA	6 x Display port single link or 6 x VGA
Power consumption	2.200 W	2.200 W	2.900 W	2.900 W
weight appr.	375 kg	385 kg	ca. 485 kg	ca. 425 kg
	8	- J-J ·· 6		d)

The technology of the mini VR Wall is based on a joint development of the 3D Insight GmbH and Schneider Digital. The two businesses are closely connected with a long-standing and comprehensive history of cooperation.

3DInsight GmbH was founded in 2007 by members of the faculty for graphic data processing and visualization at the Technical University of Chemnitz. The cumulative years of experience of the staff in the fields of 3D projection, stereoscopic viewers, motion tracking, real-time rendering, distributed rendering, 3D content rendering and geometric modeling for the core competencies of the team. The main areas of business

currently concentrate on the conception and installation of custom-built stereoscopic projection systems and VR systems, plus engineering services in these fields The custom-built systems range from small, mobile rear projection systems to stationary, large-area, multi-segment projection solutions. The realization of innovative hardware installations is complemented by the development of high-quality visualization software for a number of application areas.

Product-Website: www.vrwall.com



SCHNEIDER DIGITAL Josef J. Schneider e.K. MaxIrainer Strasse 10 83714 Miesbach, Germany Tel.: +49 (8025) 9930-0 Fax: +49 (8025) 9930-29 www.schneider-digital.com info@schneider-digital.com





